Markets crash in a booming economy? Macro and financial outlook, and risks

> John H. Cochrane Hoover Institution, Stanford University

> > January 2019

Themes

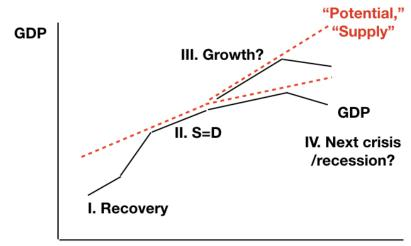


New times, new topic.

1) How can the market crash in a booming economy? The beginning of the end? Macroeconomic and investment outlook

2) Risks ahead - the next crisis?

Economic stages



Time

GDP growth



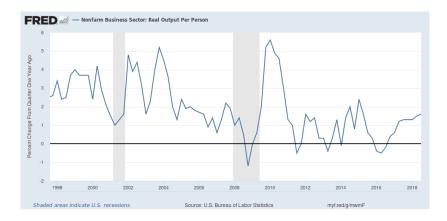
Percent change from a year ago

No sign of slowdown / recession



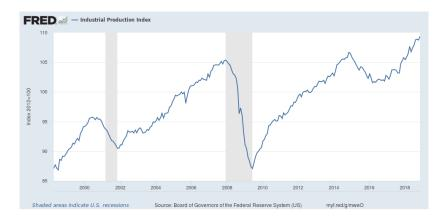
Lost trend in 2008. Long term growth could be better!

Productivity



> Still low. Long term growth could be better! But no recession sign

Industrial production



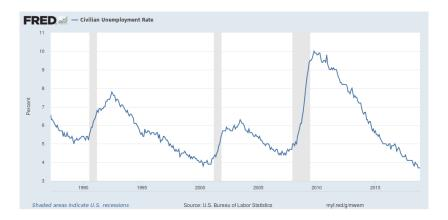
- More up to date, less comprehensive than GDP.
- No sign of slowdown / recession

Investment



 Forward-looking. Investment with houses and durables practically defines business cycle.

Unemployment



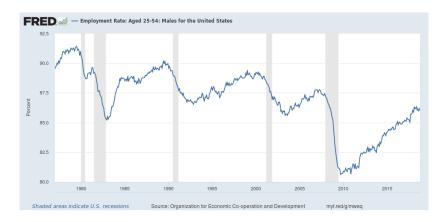
- Tight labor market. Employers having trouble filling jobs.
- ► No longer "demand!"

Employment/Population



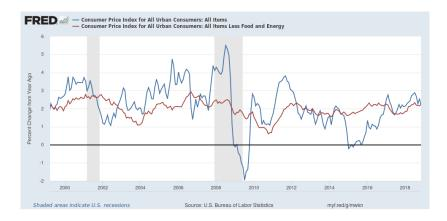
- Recovering. Still low.
- Structural not cyclical. Could boost GDP a lot.

Employment/Population - Men



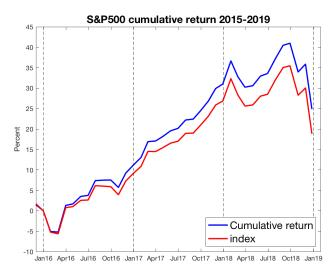
- ▶ 14% of 25-54 year old men do not work, look for work?
- Structural not cyclical. Room for growth.

Inflation



Little chance Fed will aggressively raise rates with low inflation.

Stocks now.



- The beginning of the end?
- There is no momentum in index returns. Also $20\% = 1\sigma$.
- Must link to economic, other information.

Stocks now.



- ▶ Is it 2008? Or 2010, 2011, 2015, Spring 2018?
- "Stocks have forecast 9 of the last 5 recessions"

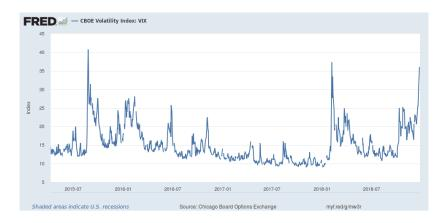
Stocks now.



Stocks do forecast recessions, but also correct during expansions.

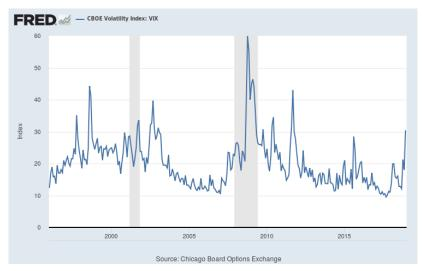
 A really big crash requires a massive runup (1990s) or a big recession (2008).

Volatility?



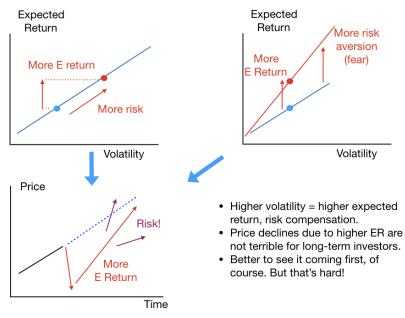
- The Beginning of The End?
- Or 2015-16?

Volatility?



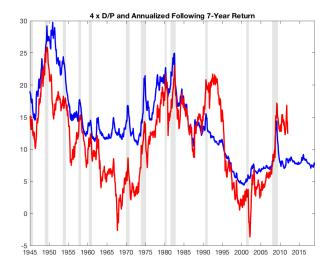
- Like stocks, volatility forecasts 9 of the last 5 recessions.
- But one day they will be right.

Volatility?



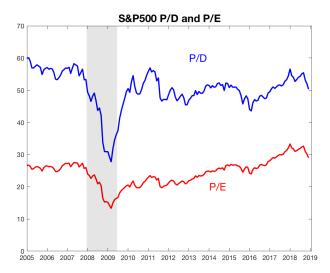
18 / 62

D/P and return



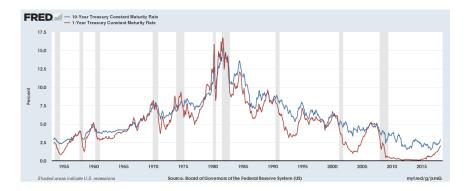
P/D = 1/(riskfree rate + risk premium - dividend growth). Which?
High D/P, Low P/D ↔ high future return, not low D growth.

P/D, P/E



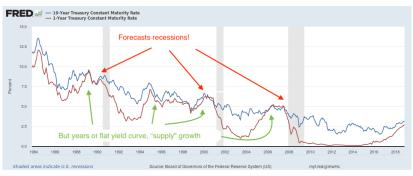
• P/D = 1/(riskfree rate + risk premium - dividend growth).

Inverted yield curve?



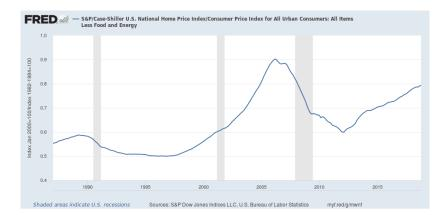
- Term spread forecasts premium, recessions.
- Not yet
- What will spark Fed over-reaction?

Inverted yield curve?



- Inverted forecasts recessions, poor long term bond returns (&vv)
- ▶ Not yet. "Normal" flat. Inverted should be normal!
- Source of inversion?

Inflation-adjusted house prices



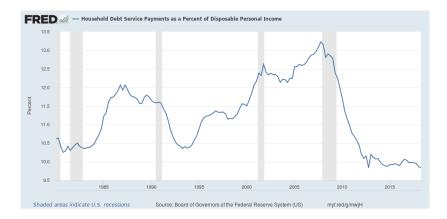


Mortgage debt





Household debt





Federal debt



Gasoline-soaked rags lying around.

Summary

Outlook:

- In normal cyclical terms, the US real economy (to Q3 quarterly, November monthly data) is doing well. Strong, non-inflationary growth. Low inflation.
- Markets are not falling in advance of an easily-predictable recession.
- But at "supply" moment. No more "easy" growth. Adjustments to lower growth, supply economy.
- (Long term growth, employment, productivity should be higher.)
- Rest of world also growing, though more slowly.
- ► Lots of uncertainty about future policy, and economy.
- No obvious direction. Let's focus on risks!

Risks:

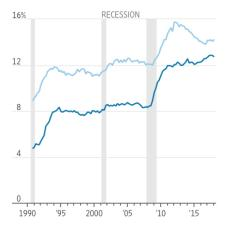
- Will there be another crisis?
- If a recession happens, will it turn in to a crisis?

Is the financial system safer?

Buffed Up

Capital, as a percentage of assets, has risen substantially since the last recession, particularly for the largest banks.

Banks with \$50 billion or more in assets
Banks with less than \$50 billion in assets



Source: WSJ

"Several important reforms have increased the loss-absorbing capacity of global banks. First, the quantity and quality of capital required relative to risk-weighted assets have been increased substantially..."

- Janet Yellen, 2017

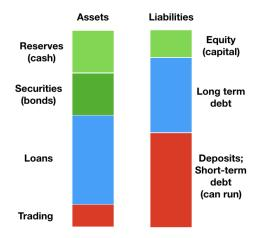
"... reforms have made the system more stable, including the fact that banks must hold far more capital."

- Ben Bernanke 2016

Note

- Silence after that (others)
- Capital during the crisis
- Actual capital/assets 2-3%.
- "Small" banks.

Banks and capital

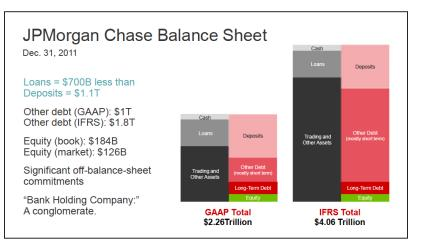


Money flows this way

 Capital is a source of funds, not a use.

- Capital \neq reserves.
- Issue, retain not "hold" capital!
- Short-term debt = run-prone.
- In fact, capital was and remains tiny.

JPM Capital



Source Anat Admati

Cause of crisis

Now: The crisis was a systemic run.

- Gorton and Metrick 2012, and Ordoñez 2014: Run on repo; broker-dealers. "information-insensitive" assets became "information-sensitive"
- Bernanke 2016: "...a run of short-term funding..." "This crisis involved a 21st century electronic panic by institutions," "It was an old-fashioned run in new clothes."
- Doug Diamond: "Private financial crises are everywhere and always due to problems of short-term debt"
- Subprime mortgages vs. tech stocks? Short term debt.
- ▶ Gas in the basement. \rightarrow The spark is less important. The firehouse is less important. Other things don't really matter.

Things that in retrospect don't really matter

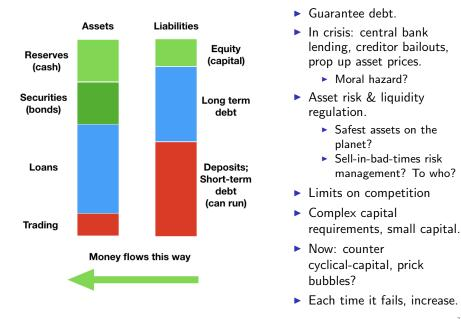
"There was an explosion in risky subprime lending and securitization, an unsustainable rise in housing prices, ... egregious and predatory lending practices, dramatic increases in household mortgage debt, and exponential growth in financial firms' trading activities, unregulated derivatives,... Yet there was pervasive permissiveness; little meaningful action was taken to quell the threats in a timely manner." -Financial crisis inquiry commission (2011) (via Kotlikoff 2018)

"Round up the usual suspects" – Inspector Renault (1942)

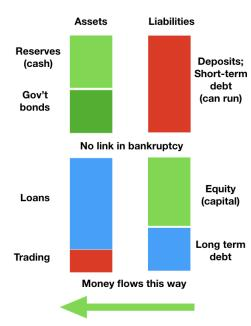
More: Bankruptcy dominoes, cross-exposure; Liar Loans, No Doc Loans, NINJA Loans, Subprime Mortgages; Housing price "bubble" (contrast tech "bubble"); Mortgage debt. Securitization; Fannie, Freddy, CRA, insane US housing policy and debt subsidy; Ratings; Banks and regulators failing to follow existing capital and other regulations, Economists didn't see it coming; Predatory lending, bank malfeasance, CEO incentives; Trading, derivatives;, "short-termism," "myopia,;' Too-low interest rates, monetary policy, "savings glut."

•And a good thing too, as if we *must* fix all this to stop crises, we will fail. We *can* just raise capital and *end financial crises forever*.

The current regulatory approach to stop runs



Equity-financed banks and narrow deposit-taking



- ► No risky or illiquid assets backed by run-prone *liabilities*. → no runs.
- We can end financial crises forever!
- No need for most regulation; clairvoyance, ex-post action.
- Little (or no) change for investors, borrowers.
- Not 1930s. (?) Communications, financial, and computational technology, huge government debt make it possible.

Objections

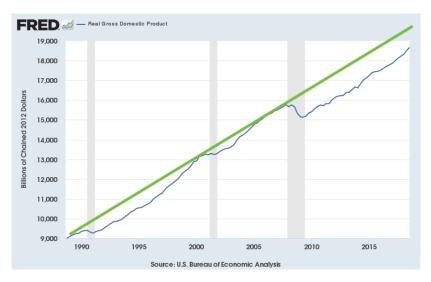
2008 - 2018. Huge intellectual (not policy) progress.

- 2006: 2% capital
- ▶ 2008: 5% capital and the world will end! Trust regulation.
- ▶ 2018: 20, 30 40% in polite company. 100% not ridiculous. Less faith in regulation, clairvoyance, ex-post action (?).

2008-2018: Overcoming many objections.

- ▶ If banks "hold" more capital they will have less money to lend.
- Equity is costly, banks will have to charge more interest.
- ▶ We need banks to "transform" assets, "create" money.
- We need the threat of runs to discipline bankers. (Gorton vs. Diamond/Rajan).
- Capital requirements limit banks, making markets illiquid.

The costs

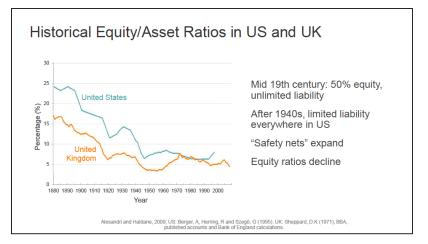


Not worth 20 bps more mortgage rates.

2008-2018: Overcoming objections

- If banks "hold" more capital they will have less money to lend.
- **Equity** is costly, banks will have to charge more interest.
 - Cost and benefit (slide).
 - Why is MM false? Private vs Social MM?
 - Subsidies, debt guarantees, taxes, social cost of bankruptcy.
 - MM in general equilibrium. Equity is really cheap!
 - Private MM \rightarrow why banks hate equity.
 - "Agency cost." Stock prices are too low? Retain earnings!
 - Historic capital (slide).
 - What happened when capital was doubled? (slide)
 - Policy, banking world. MM slowly sinking in.

Historic Capital



Source Anat Admati

The effects of higher capital requirements

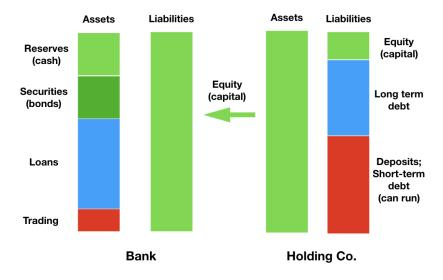


15 year mortgage and 10 year treasury

2008-2018: Overcoming objections

- ▶ If banks "hold" more capital they will have less money to lend.
- Equity is costly, banks will have to charge more interest.
- ▶ We need banks to "transform" assets, "create" money.
 - ▶ 19th c. Coins, private notes. \rightarrow government. Do it again!
 - \$20 trillion in Federal debt! (+ Agency debt etc.)
 - Easy to issue more, especially if it is needed = liquidity discount in r!
 - Central bank, money market fund, or treasury issues "reserves" (and swaps interest rate risk), bypassing banks.
 - M1=\$3.7T. All Deposits = \$10.5T. Bank holdings of Govt securities (assets) = \$7.3T Reserves = \$1.6T. Nearly there!
 - ▶ Modern economy does not need vast trove of fixed-value, instant payment, i.e. run-prone assets. Liquidity ≠ runnability today. Pay for coffee with S&P 500 index.
 - Or, if levered bank equity really is needed, get the leverage out of the banks. Resolve in minutes without stopping operations. (slide)

Get leverage out of banks!



Holding co. Assets marked to market in ms. Resolve in minutes.

Less need for banks as lenders too.

Largest Mortgage Lenders, by Originations in Q1 2018 In \$ billions, purchase mortgages & refis





Source Amit Seru

 $\mathsf{Mortgage} \to \mathsf{MBS} \to \mathsf{mutual} \ \mathsf{fund} \to \mathsf{pension} \ \mathsf{fund}.$

2008-2018: Overcoming objections

- If banks "hold" more capital they will have less money to lend.
- Equity is costly, banks will have to charge more interest. (slide).
- ▶ We need banks to "transform" assets, "create" money. (slide)
- We need the threat of runs to discipline bankers. (Gorton vs. Diamond/Rajan)
- ► Capital requirements limit banks, making markets illiquid.

Duffie debt overhang



Figure 1.2.1: An example of debt overhang. Purchasing new assets funded by new equity improves the credit quality of the debt, raising its value. The value of the legacy equity position is lowered by this transfer of value to creditors. In the illustration, the Source: Duffie et al

• Markets believe individual banks may fail \rightarrow higher r.

- Solution: more equity so remaining bank debt is safe.
- Much prop trading has already moved out of banks (Volcker) to equity-financed hedge funds etc.

Practicalities

Problems

- ▶ Just how much? / BIS and "countercyclical buffers"
- Risk weight mess?
- How to measure? (slide)
- Lifeboat paradox.

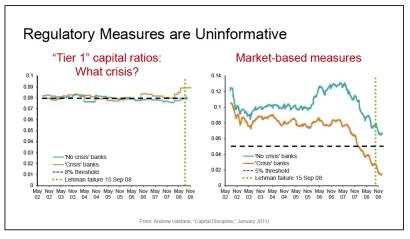
Answers

- So much that it doesn't matter. Nudge not a cliff. Countercyclical?
- Tax debt, especially short term.
- Smooth tradeoff of regulation vs. capital.
- Market value of equity / face value of debt.
- Let them in! Fintech and TNB.

Details

- Regulatory Cocos and other fancy stuff. Question?
- Long term debt, convertible (at bank option), voting vs. nonvoting shares, Kotlikoff "100 percent equity-financed pari-mutuel mutual funds," "participatory insurance mutual funds"
- Key: no large part of financing with fixed value, instant redemption, i.e. run-prone liabilities

Regulatory Capital



Source Anat Admati

Lehman had 11% regulatory tier-1 capital the day it failed.

Changing minds

"If ... at least 15%, of banks' total, non-risk-weighted, assets were funded by equity, the social benefits would be substantial. And the social costs would be minimal, if any." – Economists' letter Financial Times on November 9, 2010 (incl. Nobels Sharpe & Fama)

"In the wake of the crisis, the federal government passed the monstrously complicated Dodd-Frank Act, which tried to reduce risk in the financial system through regulation. A better approach would have been to focus on the amount of capital that banks are required to hold [sic] in order to operate. In the run-up to the crisis, banks on average kept [sic] about 8 to 10% of their assets as equity capital. If regulators had forced them to keep 25%, or better still 30%, it would have radically reduced the probability of contagious defaults – the root of all financial crises.

Today, despite Dodd Frank, they've only increased it to a little over 11%. ...[More capital] would allow lawmakers and regulators to repeal the bank-related provisions in the Dodd-Frank leviathan with a clear conscience because any bank losses would be absorbed by shareholders rather than by taxpayers. " – Alan Greenspan and Adrian Wooldrige Oct 2018 WSJ (& Book)

Policy Today: Stasis and predictable assault on capital

- Yellen, Bernanke, Fed: Also defend the rest of DF, clairvoyance. BIS: clever countercyclical buffers, "manage credit cycle."
- ► No on-ramp. TNB denied. Reverse repo and reserves retrench.
- Hensarling Choice act. Not passing.
- Capital under siege. Example: S.2155 March 2018

Title IV (Sec. 401) "The bill amends the Financial Stability Act of 2010, with respect to nonbank financial companies supervised by the FRB and certain bank holding companies, to:

- increase the asset threshold at which certain enhanced prudential standards shall apply, from \$50 billion to \$250 billion..;

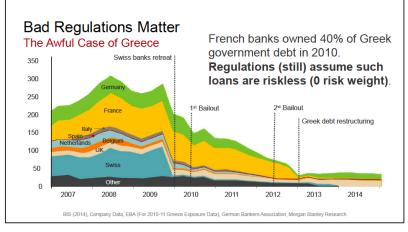
- increase the asset threshold at which company-run stress tests are required, from \$10 billion to \$250 billion;..."

So much for "countercyclical capital buffers."

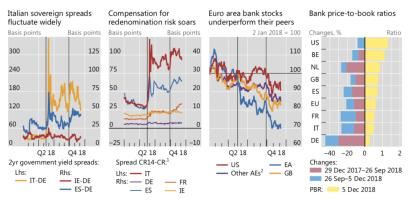
The next crisis?

- Never the same twice.
- Debt can't be paid? Phoney accounting? Hidden off-balance sheet credit guarantees? Rolling over short term debt? Sovereigns!
- Sparks: China. Cyberattack. "Geopolitical event." Global recession.
- Banks full of sovereign debt, and count on sovereign bailout. The real crisis whose lessons not learned: Greece. (slide)
- ► Financial system built on default-free sovereign debt.
- Capital would insulate in a way regulation, clairvoyance, and ex-post bailout cannot.
- It's a small probability, but a global sovereign + bank crisis is the largest financial conflagration on the menu.

Sovereign debt in banks



Source Anat Admati



Source BIS Quarterly Review Dec 2018

More? (Self-promotion)

The Grumpy Economist

John Cochrane's blog



"Stock Gyrations" "Bitcoin and bubbles," "financial reform."

John H. Cochrane

Home Research News, opeds Blog Teaching Asset Pricing Soaring

Navigation Home

Home Page

Contact information and photographs Short Bio Vita with Links Disclosure statement What's new? Copyright notice Research News, Opeds, Blog posts, Media, etc.



About me and this page

Welcome to my web page. Here you can find just about anything I've ever written.

The Contact information page has all the ways to contact me, media contact information, and few more pictures in different sizes.

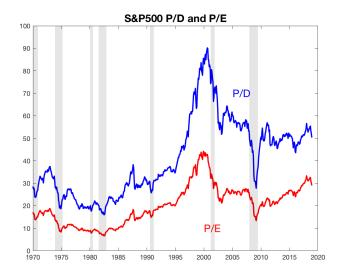
The Short Bio has a few paragraphs describing me and my work. If you have to introduce me, please don't read it all. There are more pictures with links to hi-resolution versions on my contact page.

The Vita includes a chronological list of all papers, with links and citation information. The disclosure statement lists all outside activities and potential perceived conflicts.

"Toward a run-free financial system," "A New Structure For U. S. Federal Debt," "Discount rates," "Stocks as money"

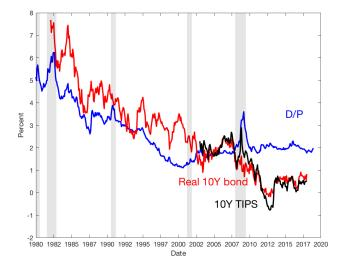
Extra Graphs

P/D, P/E



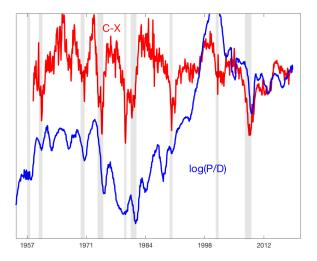
▶ P/D falls in recessions. (P more than D; fear).

D/P and real rate



D/P = riskfree rate + risk premium + dividend growth
Long term fall in DP matches fall in riskfree rate. Not Fed

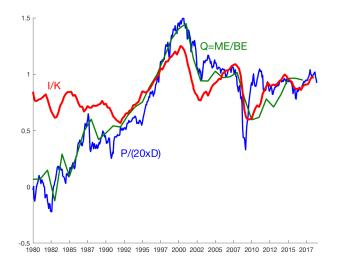
PD and recessions



$$C - X = C_t - \frac{1}{1-\theta} \sum \theta^j C_{t-j}$$

▶ PD falls in recessions. "Fear," risk aversion.

PD and recessions



Investment falls when stock market falls.

Desire for agency



10 years of intellectual progress

2010: 5% will end the world. Now: 20, 30, 40% mentioned in polite company. 100% is visionary but not idiotic.

BASEL II "Common equity Tier 1 capital" to risk-weighted assets: 2% Basel III 4.5% plus buffers.

Higher capital "would restrict banks' ability to provide loans to the rest of the economy. This reduce growth.." - Josef Akermann CEO of Deutcshe Bank 2009

Regulations that would require UK Banks to "hold [sic] an extra L 600B of capital that might otherwise have been deployed as loans to business or capital" - British Banker's association 2010

(Quotes from Admati and Hellwig "The banker's new clothes")

"Just about whatever anyone proposes...the banks will claim that it will restrict credit and harm the economy?. It's all bullshit" -Paul Volcker, January 2010 (From Payoff: Why Wall Street Always Wins, Jeff Connaughton, 2012)

10 years of intellectual progress

Big Black Boxes from Big Institutions

"The FSB[Financial Stability Board]-BCBS [Basel Committee on Banking Supervision] assessment..in close collaboration with the International Monetary Fund...estimates that each one percentage point increase in bank's actual ratio of tangible common equity to risk-weighted assets will lead to a decline in the level of GDP relative to its baseline path by about 0.20% "

"Each 1 percentage point increase in the capital ratio raises loan spreads by 13 basis points," optimum around 12% -BIS 2010

"Our estimates suggest that net benefits are highest at a Tier 1 capital ratio of 10%-14%." -Brooke et al, Bank of England 2015

Squam Lake Report



FIXING THE FINANCIAL SYSTEM

Kenneth R. French Martin N. Baily John Y. Campbell John H. Gochrane Douglas W. Diamond Darrell Duffie Anil K Kashyap Frederic S. Misbkin Raghuram G. Rajan David S. Scharfstein Robert J. Shiller Hyun Song Shin Matthew J. Shaughter Jeremy C. Stein René M. Stulz Chapter 1: Introduction

Chapter 2: A Systemic Regulator for Financial Markets

- Chapter 3: A New Information Infrastructure for Financial Markets
- Chapter 4: Regulation of Retirement Savings
- Chapter 5: Reforming Capital Requirements for Financial Institutions
- Chapter 6: Regulation of Executive Compensation in Financial Services
- Chapter 7: An Expedited Resolution Mechanism for Distressed Financial Firms: Regulatory Hybrid Securities
- Chapter 8: Improving Resolution Options for Systemically Important Financial Institutions
- Chapter 9: Credit Default Swaps, Clearing Houses, and
 - Exchanges
- Chapter 10: Prime Brokers, Derivative Dealers, and Runs
- Chapter 11: Conclusion

Capital in Squam Lake Report

"Capital requirements are not free. The disciplining effect of short-term debt, for example, makes management more productive..... When designing capital requirements that address systemic concerns, regulators must *weigh the costs such requirements impose on banks during good times* against the benefit of having more capital in the financial system when a crisis strikes."

"capital requirements should be higher for larger banks, banks that hold more illiquid assets, and banks that finance more of their operations with short-term debt. Because they bear all the costs and receive only a small part of the societal benefits, we anticipate that banks will object to this proposal"

No specific number